

Public Hearing

November 17, 2020

Who We Are

Board Members

Rebecca Bowman- President Edward Brown- Member Steve Kunberger- Treasurer Cynthia Roach- Secretary Tony Smarrella- Vice-President

School Leadership Representatives- Accel Lynn Black- School Development Shannon McElwain- School Operations Thorne Perun- School Finance Susan Stagner- School Development







MISSION AND VISION

Mission:

To educate, empower, and inspire students so they have the knowledge and skills needed to succeed today and in the future.

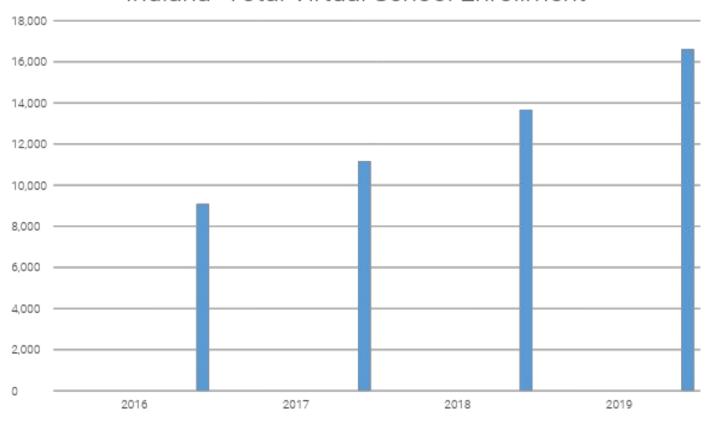
Vision:

The Virtual Preparatory
Academy of Indiana
envisions a learning
experience that combines
the best of online
instruction with its capacity
for individualized, self-paced
learning. Parents are our
partners and we will ensure
they have the appropriate
resources to support their
student's engagement and
learning.



Why Virtual Prep Academy of Indiana? Demand

Indiana- Total Virtual School Enrollment







Overview of Virtual Prep of Indiana

- Statewide, tuition-free, college-prep, public virtual charter school
- Focus on project-based learning
- Curriculum fully aligned to Indiana Academic Standards
- Integrated, secure, online school system (AMP) allows for flexible synchronous (live direct) and asynchronous instruction (indirect lessons and support) delivery
- Indiana licensed teachers specifically trained in national online instruction best practices
- Core 40 Diploma options
- School administrative office- centrally located in Indianapolis





Students Served: Diverse Backgrounds & Needs

- Students in need of flexibility of scheduling
- Students of all abilities- struggling, on-track and advanced learners
- Students with Disabilities
- Medically Homebound
- English Language Learners
- Student Athletes and Artists
- Students who need a safer environment
- School is open to any Indiana student



Projected Student Enrollment- Statewide

	Year 1	Year 2	Year 3	Year 4	Year 5
	2021-22	2022-23	2023-24	2024-25	2025-26
Grades Served	K-10	K-11	K-12	K-12	K-12
Student Enrollment	500	1,000	1,500	2,000	2,500



Setting Up Every Student For Success!

- Required parent and student orientation- to support students being ready to learn and learning coaches ready to support
- Meeting students where they are at- course placement, benchmark assessments, progress monitoring, acceleration
- 24/7 parent access to student academic progress and assignments
- Individual attention from Indiana licensed teachers based on need- all trained in national best practices in online instruction
- Innovative instructional data tools for teachers to support and intervene
- Multi-Tiered System of Supports

Elementary Courses

- Language Arts
- Science
- Mathematics
- Social Studies
- Technology- Keyboarding, Scratch Coding
- Health & Physical Education
- Arts & Music
- Spanish- elective for grades 3-5



Middle School Courses

- Language Arts
- Science
- Mathematics
- Social Studies
- Technology- Computer Basics, Middle School Coding, Gaming
- Health & Physical Education
- Arts (Studio Art, Digital Art, Photography) & Music
- Spanish 1



High School Courses-Core, Honors, AP and Credit Recovery

- Language Arts- English I- IV, Honors, AP
- Science- Physical Science, Biology, Chemistry, Environmental Science, AP
- Mathematics- Algebra I & II, Geometry, College Math Prep, AP Calculus
- Social Studies- Civics/Gov, US History, World History, Economics, AP
- Technology-Computer Basics, Gaming, Animation, Graphic and Web Design
- Health & Physical Education
- Arts (Visual Art, Photography, Theatre, Cinema, & Film Production) & Music Appreciation
- World Languages- Spanish, French, German, AP Spanish and Culture
- Other electives- Entrepreneurship, Criminology & Forensics, Fashion & Interior Design, Sports & Entertainment Marketing



Several Graduation Pathways- aligned to State Board of Education requirements for the Class of 2023

Students Must Complete All Three Requirements

- 1. Core 40 Diploma requirements
- Learn and Demonstrate Employability Skills- An approved project-based, service-based, or work-based learning experience
- 3. Postsecondary-Ready Competencies- Core 40 with Academic Honors, Core 40 with Technical Honors, or other state defined methods such as:
 - ACT/SAT college ready benchmarks
 - ASVAB minimum score
 - Passing grade in 3 AP/Dual Credit Courses
 - Other Career paths- industry certification, apprenticeship, CTE courses

Student-Focused Activities

- Project-based learning- mastering academic skills while developing skills for future success
- School clubs
- Field trips
- National and Junior National Honor Society
- In-person graduation ceremonies





Technology

- Virtual Prep will ensure all students have access to the necessary computer device and Internet connection
- As needed:
 - Chromebooks
 - ISP reimbursement
 - Where high speed Internet is not available, Wi-Fi Hotspots
- Dedicated tech support services- self-help by topic, live by phone, and live chat





Student Experience





Orientation

2019Master Home Grades People Conferences Pages Syllabus Quizzes Files I-Ready IXL

Recent Announcements

Modules

Ø

@

Announcements Ø

Discussions

Assignments

Outcomes

Collaborations Ø

Grade Sync

Brainpop

Overdrive

N2Y - Unique

Raz-Kids

MobyMax

Edulastic

Settings

Elementary Student Orientation REV

Welcome Back to School!!

We are so happy you are here! This short course will help you and your learning coach understand the things you need to know to have a great and successful school year!

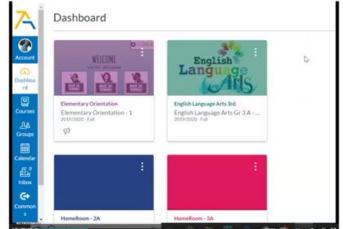
To get started, click on the Modules link in the course menu to the left. On most pages you will see there is information for you, the student, followed by information directed to the learning coach.

Check List:

- Have you attended a live orientation session?
- Have you watched all of the orientation module videos in order?
- . Have you completed each of the 3 assignments --- Your Turn: Communicate with your Advisor through your Inbox, Your Turn - Submitting an Assignment, Your Turn: Orientation Quiz

What does a typical day look like?

What does a typical day look like?



Daily Check List---

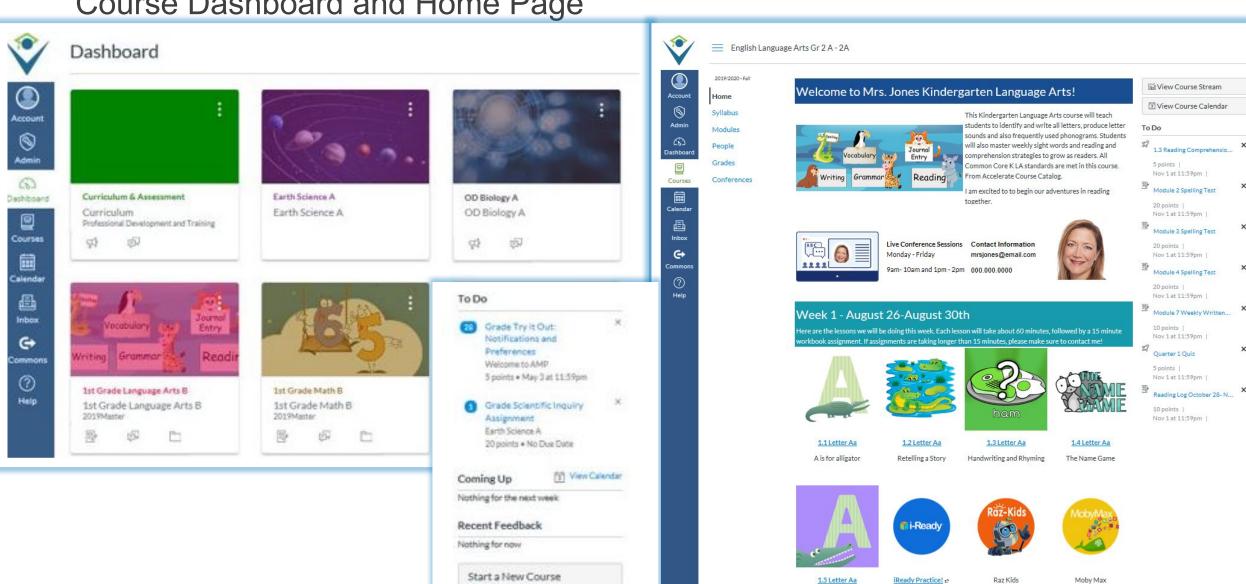






Course Dashboard and Home Page

accelschools.com



View Grades

Review

Practice twice this week for

15-20 Minutes

Practice information

Practice information

A Day in the Life of a Student







- Synchronous (Live) Teacher Led Web Conferences
 - Targeted Instruction
 - Enrichment/Application Activities
- Offline Activities Reported via Offline Tracker embedded in each course
- Personalized Supplemental Curricular Resources (potential sample resources used in other programs shown below)







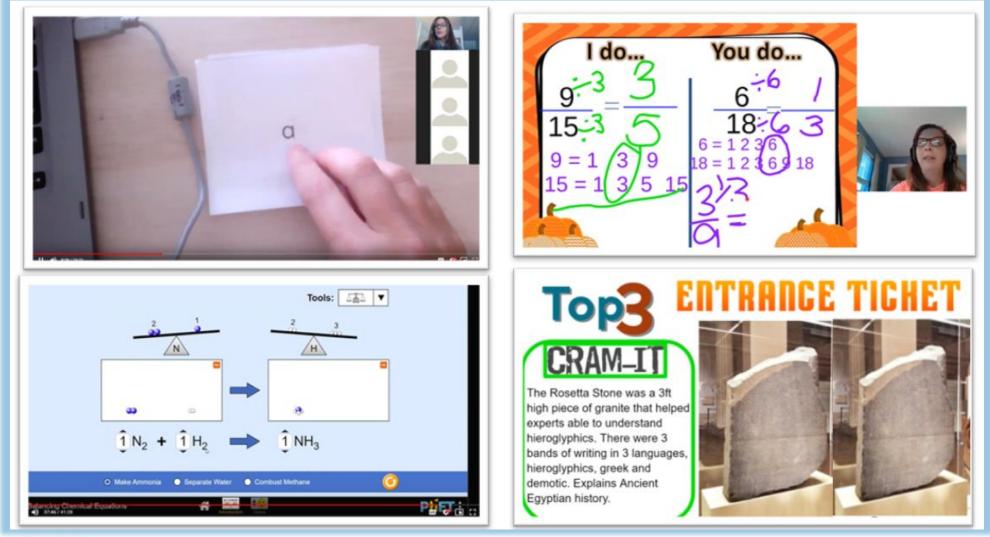








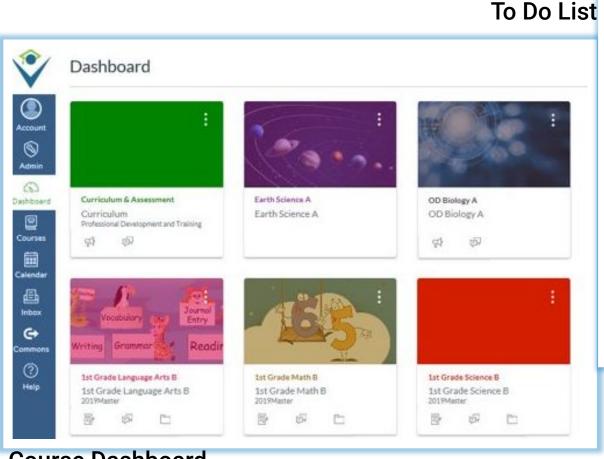
Synchronous Teacher Led Web Conferences



Parent Experience



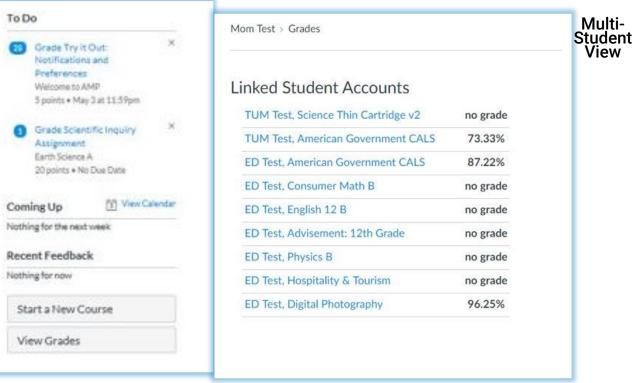




Course Dashboard

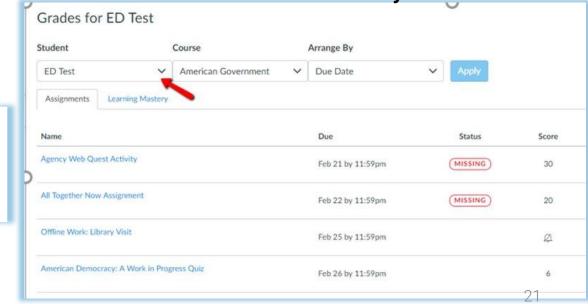
American Democracy: A Work in Progress Quiz Feb 26 by 11:59pm 67 Comments Close Stephanie Dunbar, Feb 27 at 5:10pm Ed, be sure to use complete sentences on assignments requiring essay responses :)

Teacher Feedback

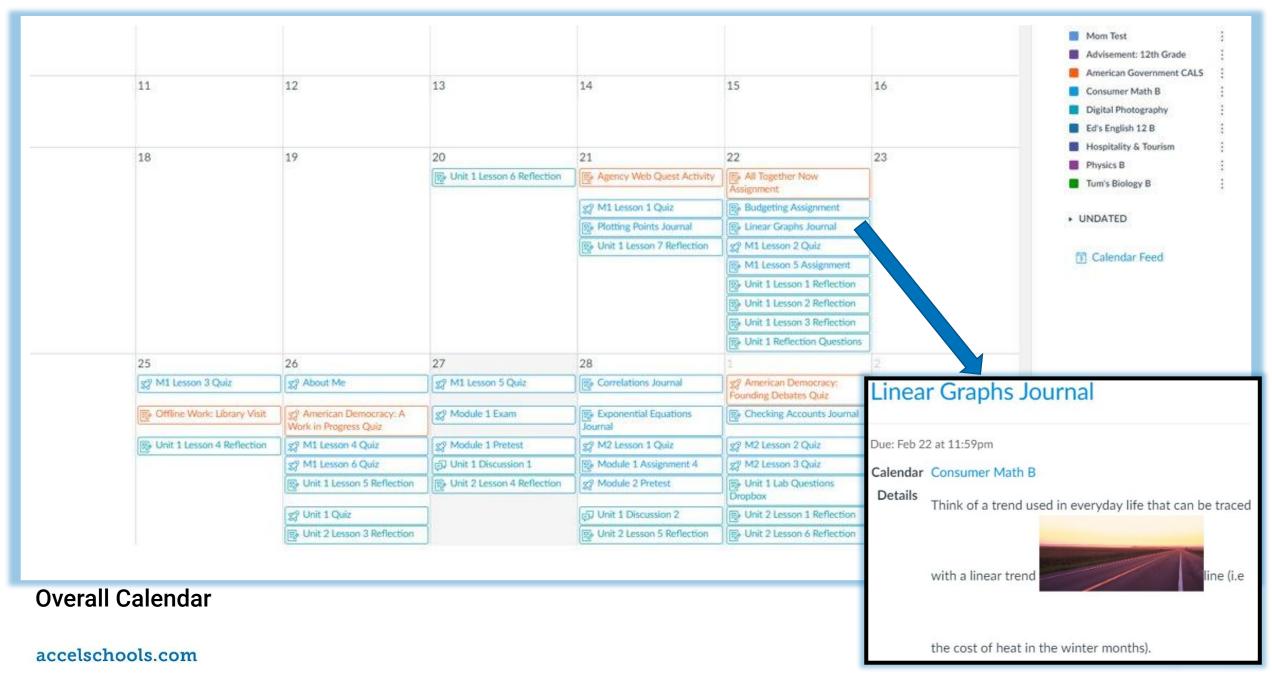


Grades by Student/Course

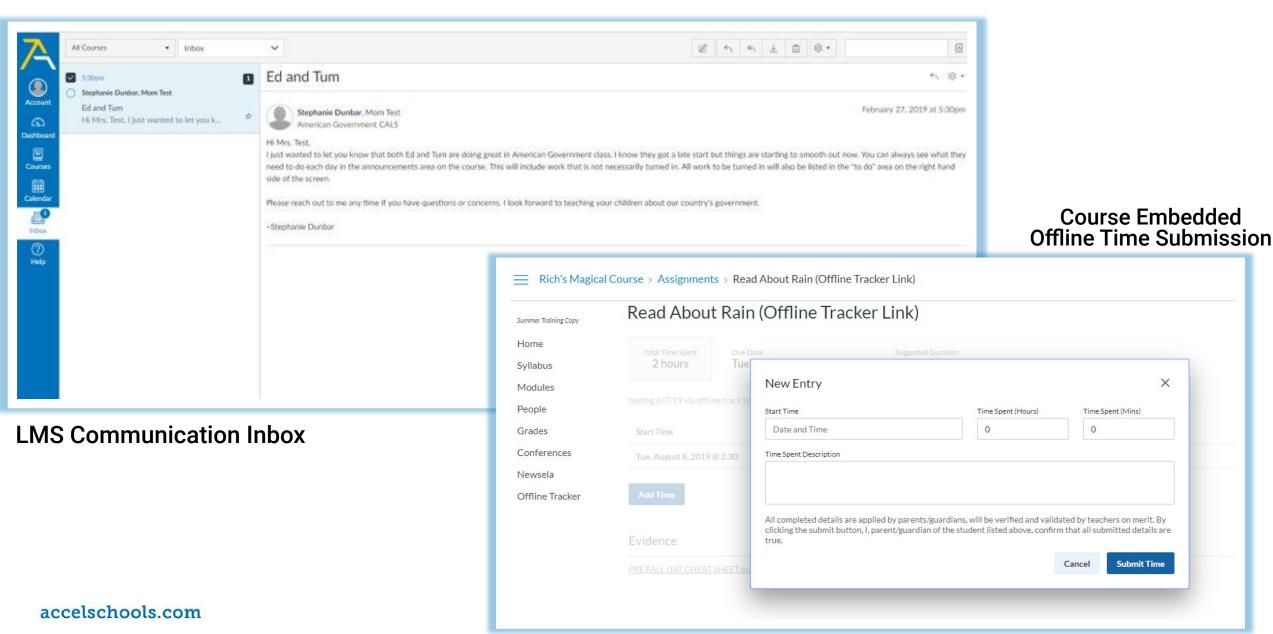
Multi-



accelschools.com



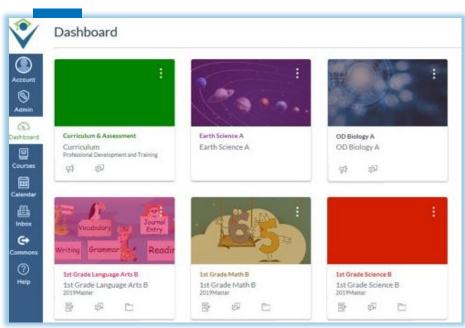
Single Assignment Call Out



Teacher Experience & Instructional Tools/Data







Course Dashboard

Course Homepage



Welcome to Mrs. Jones Kindergarten Language Arts!



This Kindergarten Language Arts course will teach students to identify and write all letters, produce letter sounds and also frequently used phonograms. Students will also master weekly sight words and reading and comprehension strategies to grow as readers. All Common Core K LA standards are met in this course. From Accelerate Course Catalog.

am excited to to begin our adventures in reading together.



Import from Commons O Choose Home Page Wiew Course Stream ② Course Setup Checklist New Announcement 6d Student View Wiew Course Analytics 3 View Calendar Coming Up Nothing for the next week

Week 1 - August 26-August 30th

Here are the lessons we will be doing this week. Each lesson will take about 60 minutes, followed by a 15 minute workbook assignment. If assignments are taking longer than 15 minutes, please make sure to contact me!

9am- 10am and 1pm - 2pm 000.000.0000



1.1 Letter Aa

A is for alligator

Ø

Ø

Ø

Ø

Ø



Live Conference Sessions

Monday - Friday



Contact Information

mrsjones@email.com



The Name Game

1.4 Letter Aa 1.2 Letter Aa 1.3 Letter Aa Handwriting and Rhyming





Retelling a Story







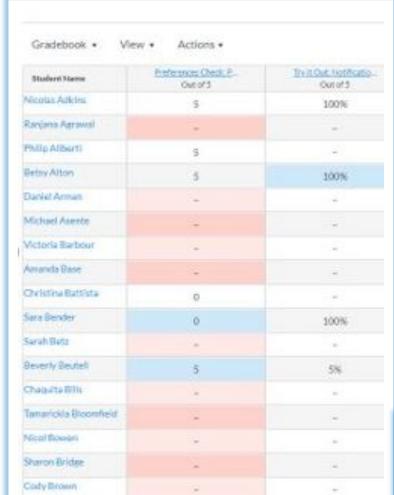
Moby Max Practice information

Edulastic Settings

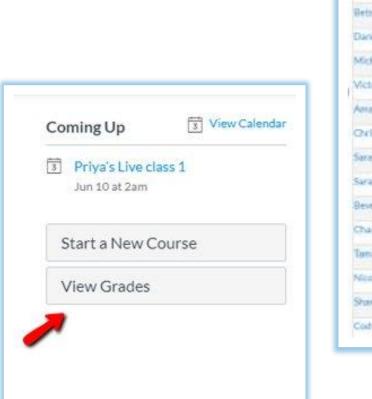
> 1.5 Letter Aa iReady Practice! @ Review

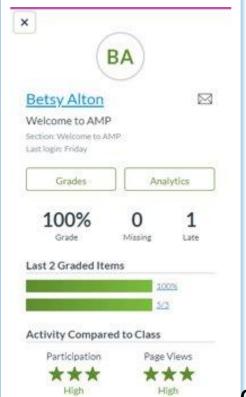
Raz Kids Practice twice this week for Practice information 15-20 Minutes

accelschools.com

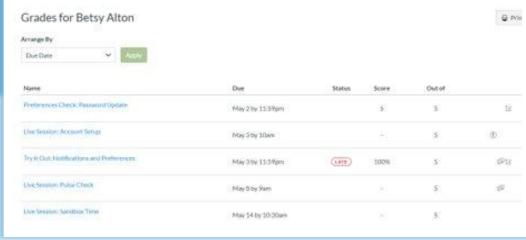


Course Grade Book

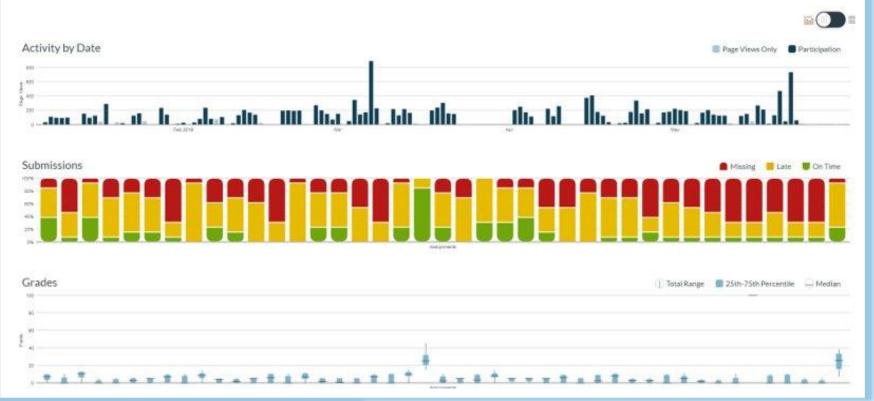




Student Level Grade Information

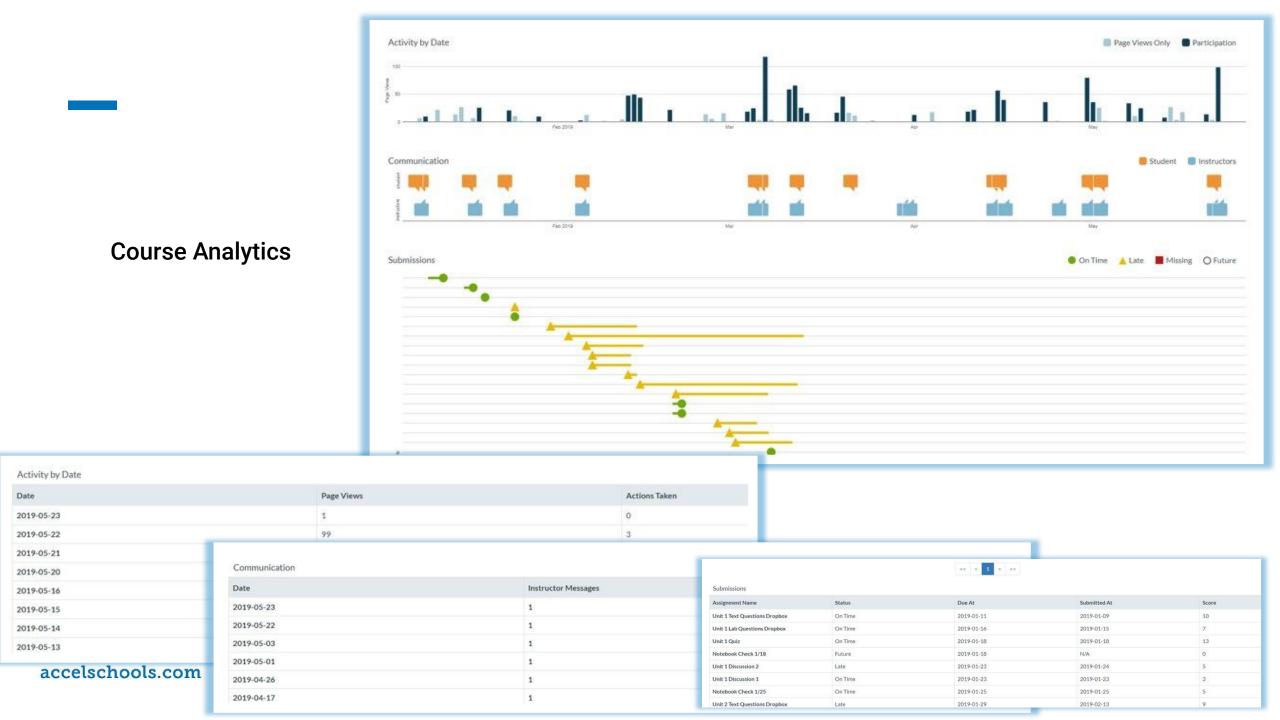


Course Analytics



itudent •	Page Views	Participations *	Submissions	On Time	Late	Missing	Current Score
2 Ceakrette Belcher	1176	51	39	15	24	0	85.08%
Lillyth James	1392	36	25	6	19	14	70.1%
Salvador Krzemien	338	12	2	3	1	35	9.27%
Angel Medina	1298	33	25	1	24	14	59.84%
La'Tia Owens	816	26	16	4	12	23	36.71%
Luiz Perez IV	993	31	22	1	21	17	39.28%
Emmanuel Royer	1265	45	27	3	24	12	60%
Montez Rivers	569	27	21	7	14	18	42.91%
Tyasha Scales	1377	48	39	16	23	0	69.4%
Cliffon Singleton	1409	59	39	11	28	0	70.45%





Student Engagement Data



Date Se by Day	Date Selection by Day												
2 S A1	ICUST 20	10				Presets							
<> Al	JGUST 20 ⁴ M	T	W	Т	F	S							
28	29	30	31	1	2	3							
4	5	6	7	8	9	10							
11	12	13	14	15	16	17							
18	19	20	21	22	23	24							
25	26	27	28	29	30	31							

Date	Hours	Time Missed	Code
2019-09-17	7.92	0.00	Р

Date	Hours	Time Missed	Code
2019-09-17	1.80	3.20	UN4

OHDELA Daily Engagement/Class

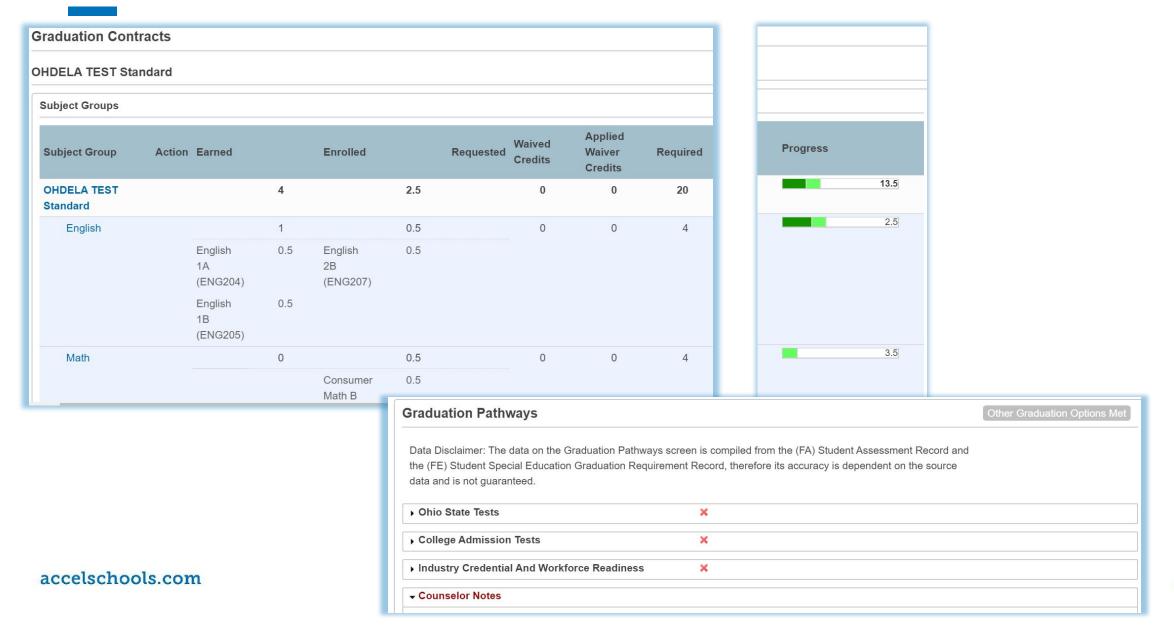
Class	Minutes	Time In H			
Consumer Math A - 1	91.00	1.52			
Algebra II A - 1	108.00	1.80			
Environmental Science A - 1	70.00	1.17			
English 3B - 1	69.00	1.15			
Total	338.00	5.64			

OHDELA Daily Engagement/Class

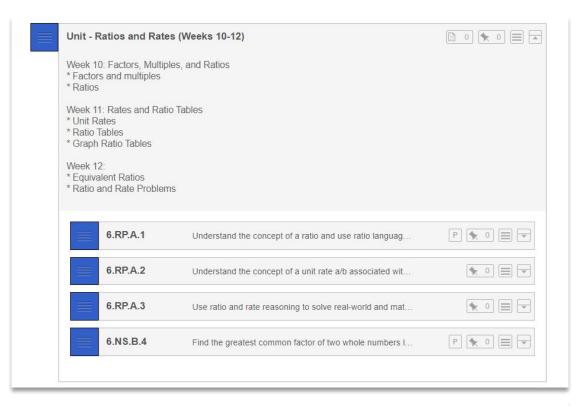
Class	Minutes	Time In Hrs
Social Studies Gr 8 A - 8A Martin	124.00	2.07
Math Gr 8 A - 8A	65.00	1.08
English Language Arts Gr 8 A - 8A	151.00	2.52
Science Gr 8 A - 8A	135.00	2.25
Total	475.00	7.92



Graduation Planning



Curriculum Mapping & Standards Tracking



Students 🖒 🕂	= 2	= 1	∃1	М		1	= 1	= 1	M	
SORT: Last, First ▼ A - Z ▼	6.RP.1	6.RP.2	6.RP.3	6th Grade	М	6.NS.1	6.NS.2	6.NS.3	6th Grad	e M
Craig, Daniel 05	REMEDIATION	REMEDIATION	REMEDIATION	11%	(1/9)	NEAR MASTERY	NEAR MASTERY	MASTERY	33%	(1/3)
Hardy , Tom 01	REMEDIATION	REMEDIATION	REMEDIATION	11%	(1/9)	MASTERY	MASTERY	MASTERY	100%	(3/3)
Murphy, Cillian 02	NEAR MASTERY	REMEDIATION	NEAR MASTERY	44%	(4/9)	MASTERY	MASTERY	MASTERY	100%	(3/3)

School Budget REV

		Year 0		Year 1		Year 2		Year 3		Year 4		Year 5
REVENUE				•								
State Revenue												
Basic Grant			\$	3,474,976	\$	7,125,891	¢	10,959,426	¢	14,982,486	¢	19,202,212
Federal Revenue			ې	3,474,370	٦	7,123,031	ې	10,333,420	ې	14,302,400	À	13,202,212
Public Law 101-476 (IDEA)			\$	123,750	\$	253,765	\$	390,284	\$	533,553	\$	683,825
Title I			\$	164,000	\$	336,303	\$	517,225	\$	707,092	\$	906,240
Other (Accel Start-up loan)	\$	27,042	\$	104,000	\$	330,303	\$	317,223	Ś	707,032	\$	300,240
Total Revenue	\$	27,042	\$	3,762,726	\$	7,715,960	7.	11,866,935	T.	16,223,131	\$	20,792,277
Total Revende	7	27,042	Ą	3,762,726	÷.	7,713,960	Ş	11,866,933	Ą	10,223,131	Ş	20,732,277
EXPENDITURES												
Personnel Expenses												
Wages, Benefits and Payroll Taxes	\$	12,375	\$	1,894,500	\$	3,215,274	\$	4,640,085	\$	5,788,359	\$	7,400,897
Professional Development	\$	11-11	\$	30,000	\$	61,519	\$	94,614	\$	129,346	\$	165,776
Bonuses	188		\$	70,000	\$	118,462	\$	164,231	\$	201,923	\$	253,077
Teacher Leadership Program	\$	-	\$	15,000	\$	20,000	\$	25,000	\$	30,000	\$	35,000
Staff Recruiting	\$	923	\$	3,750	\$	3,845	\$	3,942	\$	4,042	\$	4,144
Extended School Year Staffing	\$	1 - 1	\$	5,553	\$	5,693	\$	5,838	\$	5,985	\$	6,137
Total Personnel Expenses	\$	12,375	\$	2,018,802	\$	3,424,793	\$	4,933,710	\$	6,159,655	\$	7,865,031
Instructional Supplies and Resources												
Curriculum & Materials, AMP System, and												
Instructional Support Services*	\$	11	\$	650,000	\$	1.332.910	\$	2.049.979	\$	2,802,499	\$	3,591,805
Student Computers	\$	929	\$	55,000	\$	112,785	\$	173,460	\$	237,135	\$	303,922
Software- IEP	\$	10-01	\$	6,000	\$	6,152	\$	6,308	\$	6,467	\$	6,631
State testing administration	\$	929	\$	75,000	\$	153,797	\$	236,536	\$	323,365	\$	414,439
Staff travel- state testing/PD	Ś	10 - 51	\$	25,000	\$	25,633	\$	26,282	Ś	26,947	Ś	27,629
Student academic/career activities program	\$	920	\$	20,000	\$	41.013	\$	63,076	Ś	86,231	\$	110,517
Special Ed- Assistive Technology	\$	111	\$	18,750	\$	38,449	\$	59,134	\$	80,841	\$	103,610
Special Ed- Alternative Curriculum	\$	929	\$	1,864	\$	3,822	\$	5,877	\$	8,035	\$	10,298
Total Instructional Supplies and	\$	-	\$	851,614	\$	1,714,560	\$	2,620,651	\$	3,571,520	\$	4,568,852
Support Supplies and Resources			IS.		85		630		24		85	
Student Technology Assistance Services*	\$	920	\$	75,000	\$	95,662	\$	118,583	\$	154,569	\$	184,343
Student Technology Support Reimbursement		10 - 01	\$	153,000	\$	313,746	\$	482,533	\$	659,665	\$	845,456
Administration Dues, fees, misc expenses	\$	929	\$	3,000	\$	3,076	\$	3,154	\$	3,234	\$	3,316
Office supplies	\$	1 - 3	\$	20,000	\$	20,506	\$	21,025	\$	21,558	\$	22,103
Total Support Supplies and Resources	\$	8.0	\$	251,000	\$	432,991	\$	625,296	\$	839,025	\$	1,055,217
Board Expenses												
Charter Board Services, including Board	\$		\$	10,000	\$	10,513	\$	11,052	\$	11,618	\$	12,214
Total Board Expenses	\$	-	\$	10,000	\$	10,513	\$	11,052	-	11,618	\$	12,214
Total Board Expenses	7	-	9	10,000	Þ	10,513	Þ	11,032	9	11,618	Þ	12,214



School Budget

		Year 0		Year 1		Year 2		Year 3		Year 4		Year 5
Professional Purchased or Contracted			3									
Services												
Legal Services	\$	621	\$	15,000	\$	15,380	\$	15,769	\$	16,168	\$	16,578
Audit Services (compliant with SBOA	951				100		323		169		100	
requirements)	\$	640	\$	20,000	\$	20,506	\$	21,025	\$	21,558	\$	22,103
School Operations Support Services*	\$	· -	\$	451,527	1	925,915	\$	1,424,032	\$	1,946,776	\$	2,495,073
School Business Support Services*	\$	641	\$	75,255	\$	154,319	\$	237,339	\$	324,463	\$	415,846
Internet Services	\$	2,083	\$	22,917	\$	25,633	\$	26,282	\$	26,947	\$	27,629
Telephone/Telecommunication Services	\$	1,417	\$	15,583	\$	17,430	\$	17,872	\$	18,324	\$	18,788
Total Insurance Costs	\$	20400 19 3 00	\$	31,000	\$	31,785	\$	32,589	\$	33,414	\$	34,260
Travel- Administration	\$	6-0	\$	10,000	\$	20,506	\$	31,538	\$	43,115	\$	55,259
Postage	\$		\$	7,500	\$	7,690	\$	7,885	\$	8,084	\$	8,289
Special Education Contracted Providers	\$	641	\$	450,000	\$	922,784	\$	1,419,216	\$	1,940,191	\$	2,486,635
Special Ed Program Support Services*	F51		\$	56,250	\$	115,348	\$	177,402	\$	242,524	\$	310,829
Banking Fees	\$	641	\$	1,000	\$	1,025	\$	1,051	\$	1,078	\$	1,105
Office Equipment	\$	9.70	\$	15,000	\$	15,380	\$	15,769	\$	16,168	\$	16,578
Contracted Pupil Health Services	\$	640	\$	6,000	\$	12,304	\$	18,923	\$	25,869	\$	33,155
Community Outreach, Enrollment, and	#5s		- 12		100		383		185		100	
Website Services*	\$	(4)	\$	200,000	\$	217,572	\$	236,746	\$	264,728	\$	288,671
Total Professional Purchased or	E51		-		146		323		161		146	
Contracted Services	\$	3,500	\$	1,377,032	\$	2,503,577	\$	3,683,438	\$	4,929,408	\$	6,230,797
Facilities												
Rent, mortgage, or other facility cost	\$	7,000	\$	77,000	\$	86,126	\$	88,307	\$	90,542	\$	92,834
Furniture & Equipment	\$	2,500	\$	27,500	\$	30,759	\$	31,538	\$	32,337	\$	33,155
Maintenance Services	\$	833	\$	9,167	\$	10,253	\$	10,513	\$	10,779	\$	11,052
Covid-19 Health Measures	\$	833	\$	9,167	\$	10,253	\$	10,513	\$	10,779	\$	11,052
Total Facilities	\$	11,167	\$	122,833	\$	137,392	\$	140,870	\$	144,436	\$	148,093
Other fees												
Education One Administrative Fee	\$	(52)	\$	112,882	\$	231,479	\$	356,008	\$	486,694	\$	623,768
Interest on Start-Up loan	\$	9.74	\$	-	\$	-	\$	1,082	\$	-	\$	(7
Principal payment on Start-Up loan	\$	6141	\$	-	\$	-	\$	27,042	\$	-	\$	· · · · · · · · ·
Total Other	\$	-	\$	112,882	\$	231,479	\$	384,131	\$	486,694	\$	623,768
Invoice Credit	-		un		25		955		98		- 65	
Anticipated Accel Invoice Credit	\$	820	\$	(999,498)	\$	(739,344)	\$	(532,213)	\$	2	\$	
Total Revenue	\$	27,042	\$	3,762,726	\$	7,715,960	\$	11,866,935	\$	16,223,131	\$	20,792,277
Total Expenditures	\$	27,042	\$	3,744,665	\$	7,715,960	\$	11,866,936	\$	16,142,357	\$	20,503,972
Carryover/Deficit	\$	0	\$	18,062	\$	(0)	\$	(0)	\$	80,774	\$	288,305
Cumulative Carryover/Deficit	\$	0	\$	18,062	\$	18,061	\$	18,061	\$	98,835	\$	387,140



Virtual Preparatory Academy of Indiana Will Be a Leader in Virtual Instruction in the State

- Engaged and experienced school board
- Experience of Accel team as pioneers and leaders in virtual schooling
- High quality, fully aligned Indiana curriculum with focus on project-based learning
- Sophisticated instruction, engagement, and data tools
- Indiana licensed teachers- specially trained in national online learning best practices
- Whole child student supports
- Commitment to transparency and accountability
- Smart enrollment growth
- Commitment to partnerships with families, staff, school community and authorizer

